

Tractors for Specialists Frutteto Basso



Agricube Frutteto Basso



- > The new Frutteto Basso (FB) joins the family of tractors with the Tre Cavallini Carraro trademark in its own right, further enlarging the already wide range of models: Vigneto (V), Vigneto Largo (VL), Vigneto Largo Basso (VLB), Frutteto (F), Frutteto Largo (FL).
- Available with two different FPT engines, 80 HP or 90 HP, 4 turbo cylinders, 3,200 cc, this new agricultural tractor answers the needs of those who work in environments such as vineyards with hanging vine type cultivation, greenhouses, nut groves, olive groves and low trees in general.
- With 4WD front axle and 24 Fw + 24 Rw power train with mechanical reverser and mechanical HI-LO, and Carraro synchronisation, the new Frutteto Basso (FB) tractor is available with 24" or 20" rear tyres.
- In both versions, the maximum speed is 40 km/h, for full efficiency even when travelling between sites.

Agricube Features

Frutteto Basso





Right side boarding

The particular care taken in the ergonomic design has created simple, unobstructed access to the driver seat, making climbing aboard the tractor and getting off both quick and easy.



Driver seat

The ergonomics of the driver position and the tractor layout have been designed to the smallest detail to combine reliability and comfort with the special needs of the low driver seat, leaving the driver ample room for manoeuvring.

Agricube Features Frutteto Basso





Dashboard and steering wheel

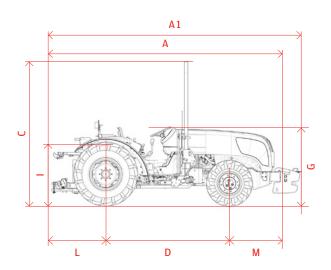
- > The steering wheel is perfectly aligned with the hood, guaranteeing the low profile.
- > Excellent visibility of the display and access to the controls.

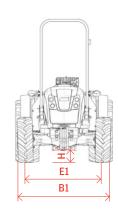


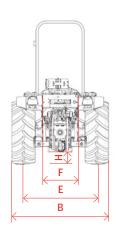
Control levers

 Perfectly integrated, the levers follow the tractor profile, preventing any risk of becoming tangled with vegetation.

Agricube Dimensions and Weights Frutteto Basso







| | Dimensions with 260 / 70R16 front tyre - 380 / 70R20 rear tyre | |
|--------------|--|-------------------------------|
| A | Total length | 3,864 mm |
| A1 | Total length with weights | 4,172 mm |
| В | Max. and min. total rear measurement | 1,868 mm / 1,418 mm |
| B1 | Max. and min. total front measurement | 1,672 mm / 1,556 mm |
| С | Height with raised roll bar | 2,390 mm |
| D | Wheel base | 2,074 mm |
| E1 | Front track width | 1,257 mm / 1,373 mm |
| E | Rear track width | 1,024 mm / 1,474 mm |
| F | Mudguard internal width | 600 mm |
| G | Maximum hood height | 1,250 mm |
| Н | Clearance from soil, front and rear | 230 mm (fore) / 210 mm (rear) |
| I | Driver seat height | 1,000 mm |
| L | Rear overhang | 940 mm |
| M | Front overhang | 856 mm |
| Total weight | Without driver and without weights | 2,600 kg |

Agricube Technical Data Frutteto Basso

| | 80 FB | 90 FB |
|--|--|--|
| ENGINE | | |
| Engine manufacture | FPT | FPT |
| Engine name | F5C (EURO IIIA) | F5C (EURO IIIA) |
| Displacement | 3,200 cm ³ | 3,200 cm ³ |
| Number of cylinders / Configuration | 4 turbo | 4 turbo intercooler |
| Cooling system | Liquid cooled | Liquid cooled |
| Maximum power ISO kW/hp | 55 / 74.8 | 65/88.4 |
| PTO power ISO kW/hp | 46/62 | 55/75 |
| Rated engine speed | 2,300 | 2,300 |
| Maximum torque speed | 1,250 | 1,300 |
| Maximum torque | 310 Nm @ 1,250 rpm | 350 Nm @ 1,250 rpm |
| Torque rise | 37% | 36% |
| Fuel tank capacity | 71 | 71 |
| Fuel tank capacity with front PTO | 52.3 | 52.3 |
| Exhaust | Horizontal | Horizontal |
| Battery | 100 Ah | 100 Ah |
| Alternator | 80 A | 80 A |
| Engine start | 4.2 kW | 4.2 kW |
| TRANSMISSION | | |
| 24 + 24 24 front | Gear levers: Lateral · Gear box: 4 gear synchro · Range: 3 gear range L/M/Hi · HI-LO: mechanical · Reverser: mechanical Minimum tractor speed: 0.5 km/h with 24" rear tyre Maximum tractor speed: 42 km/h with 24" rear tyre | |
| 24 rear | Minimum tractor speed: 0.5 km | n/h with 24" rear tyre |
| | Minimum tractor speed: 0.5 kn Maximum tractor speed: 42 kn | n/h with 24" rear tyre |
| 24 rear | Minimum tractor speed: 0.5 kn Maximum tractor speed: 42 kn | n/h with 24" rear tyre |
| 24 rear MECHANICAL POWER TAKE-OFF SERVO C | Minimum tractor speed: 0.5 kn Maximum tractor speed: 42 kn | n/h with 24" rear tyre |
| 24 rear MECHANICAL POWER TAKE-OFF SERVO C Speed option (dry disk clutch) | Minimum tractor speed: 0.5 km Maximum tractor speed: 42 km CONTROLLED 540/540 E - 540/1,000 | n/h with 24" rear tyre |
| 24 rear MECHANICAL POWER TAKE-OFF SERVO C Speed option (dry disk clutch) Ground drive PTO | Minimum tractor speed: 0.5 km Maximum tractor speed: 42 km CONTROLLED 540/540 E - 540/1,000 Option | n/h with 24" rear tyre |
| 24 rear MECHANICAL POWER TAKE-OFF SERVO C Speed option (dry disk clutch) Ground drive PTO Speed indicator on dashboard | Minimum tractor speed: 0.5 km Maximum tractor speed: 42 km CONTROLLED 540/540 E - 540/1,000 Option | n/h with 24" rear tyre |
| 24 rear MECHANICAL POWER TAKE-OFF SERVO C Speed option (dry disk clutch) Ground drive PTO Speed indicator on dashboard CLUTCH Dry independent | Minimum tractor speed: 0.5 kn Maximum tractor speed: 42 kn CONTROLLED 540/540 E - 540/1,000 Option Base | n/h with 24" rear tyre |
| MECHANICAL POWER TAKE-OFF SERVO Consideration (dry disk clutch) Ground drive PTO Speed indicator on dashboard CLUTCH Dry independent with cerametallic double disk | Minimum tractor speed: 0.5 kn Maximum tractor speed: 42 kn CONTROLLED 540/540 E - 540/1,000 Option Base | n/h with 24" rear tyre n/h with 24" rear tyre |
| MECHANICAL POWER TAKE-OFF SERVO C Speed option (dry disk clutch) Ground drive PTO Speed indicator on dashboard CLUTCH Dry independent with cerametallic double disk BRAKES | Minimum tractor speed: 0.5 km Maximum tractor speed: 42 km CONTROLLED 540/540 E - 540/1,000 Option Base 11" | n/h with 24" rear tyre n/h with 24" rear tyre |
| MECHANICAL POWER TAKE-OFF SERVO C Speed option (dry disk clutch) Ground drive PTO Speed indicator on dashboard CLUTCH Dry independent with cerametallic double disk BRAKES Control | Minimum tractor speed: 0.5 km Maximum tractor speed: 42 km CONTROLLED 540/540 E - 540/1,000 Option Base 11" | n/h with 24" rear tyre n/h with 24" rear tyre |
| MECHANICAL POWER TAKE-OFF SERVO C Speed option (dry disk clutch) Ground drive PTO Speed indicator on dashboard CLUTCH Dry independent with cerametallic double disk BRAKES Control DIFFERENTIAL LOCK | Minimum tractor speed: 0.5 kn Maximum tractor speed: 42 kn CONTROLLED 540/540 E - 540/1,000 Option Base 11" Mechanical and hydraulic, 10 di | n/h with 24" rear tyre n/h with 24" rear tyre |
| MECHANICAL POWER TAKE-OFF SERVO C Speed option (dry disk clutch) Ground drive PTO Speed indicator on dashboard CLUTCH Dry independent with cerametallic double disk BRAKES Control DIFFERENTIAL LOCK Type | Minimum tractor speed: 0.5 km Maximum tractor speed: 42 km CONTROLLED 540/540 E - 540/1,000 Option Base 11" Mechanical and hydraulic, 10 di Mechanical | n/h with 24" rear tyre n/h with 24" rear tyre |
| MECHANICAL POWER TAKE-OFF SERVO C Speed option (dry disk clutch) Ground drive PTO Speed indicator on dashboard CLUTCH Dry independent with cerametallic double disk BRAKES Control DIFFERENTIAL LOCK Type Actuation | Minimum tractor speed: 0.5 km Maximum tractor speed: 42 km CONTROLLED 540/540 E - 540/1,000 Option Base 11" Mechanical and hydraulic, 10 di Mechanical | n/h with 24" rear tyre n/h with 24" rear tyre |
| MECHANICAL POWER TAKE-OFF SERVO C Speed option (dry disk clutch) Ground drive PTO Speed indicator on dashboard CLUTCH Dry independent with cerametallic double disk BRAKES Control DIFFERENTIAL LOCK Type Actuation FRONT AXLE | Minimum tractor speed: 0.5 km Maximum tractor speed: 42 km CONTROLLED 540/540 E - 540/1,000 Option Base 11" Mechanical and hydraulic, 10 di Mechanical Electrohydraulic | n/h with 24" rear tyre n/h with 24" rear tyre |
| MECHANICAL POWER TAKE-OFF SERVO COMPANICAL POWER P | Minimum tractor speed: 0.5 km Maximum tractor speed: 42 km CONTROLLED 540/540 E - 540/1,000 Option Base 11" Mechanical and hydraulic, 10 di Mechanical Electrohydraulic | n/h with 24" rear tyre n/h with 24" rear tyre |
| MECHANICAL POWER TAKE-OFF SERVO C Speed option (dry disk clutch) Ground drive PTO Speed indicator on dashboard CLUTCH Dry independent with cerametallic double disk BRAKES Control DIFFERENTIAL LOCK Type Actuation FRONT AXLE Maximum steering angle Tilt angle | Minimum tractor speed: 0.5 km Maximum tractor speed: 42 km CONTROLLED 540/540 E - 540/1,000 Option Base 11" Mechanical and hydraulic, 10 di Mechanical Electrohydraulic 52° 7° | n/h with 24" rear tyre n/h with 24" rear tyre |

| REAR AXLE | |
|-------------------------------------|---|
| Type | Epiciclic |
| Ratio | 6:1 |
| Flange distance | 1,242 mm |
| HYDRAULIC SYSTEM | |
| Pump capacity (lt/min) - base | 64.7 + 28.8 |
| Distributors | Flow control + 1 SE/DE + 1 SE/DE floating |
| REAR THREE POINT HITCH AND LIFT CAP | PACITY |
| Maximum lift capacity | 2,400 kg |
| Lift | Mechanical with position, draft and mix control |
| Category | 2/1/1N |
| Lower links | Quick coupling, adjustable |
| FRONT THREE POINT HITCH AND LIFT CA | APACITY / PTO |
| Maximum lift capacity | 1,500 kg |
| PTO | 1,100 rpm |
| TOW HOOKS FOR ITALY | |
| Pins (base), sliding (optional) | Category Cuna C (basic supply), Category Cuna C + D2 (optional) |
| GANCI TRAINO EXPORT | |
| Pins (base), sliding (optional) | Category EC |
| FRONT WEIGHTS (ACCORDING TO TYPE O | OF TYRE *) |
| Option | 4 elements × 30 kg (120 kg), 6 elements × 30 kg (180 kg) |
| Option | 10 elements × 30 kg (300 kg), 12 elements × 30 kg (360 kg) |
| DRIVER SEAT OOS | |
| Platform | Suspended, soundproofed, on 4 silent blocks |
| Front rops | Front tiltable roll bar |
| Steering wheel | Fixed |
| Seat | Mechanical suspended seat in PVC |
| Mirror | LH Rearview mirror (base) RH Rearview mirror (option) |
| Dashboard | Multifunction |
| Operator's manual | English/Italian version |
| | |

* OPTIONAL TYRE COMBINATION

Front 280/70R16 - Rear 380/70R24 Front 280/70R16 - Rear 360/70R24





Carraro Spa

Via Olmo, 37 35011 Campodarsego Italy T +39 049 9219111 F +39 049 9289111

Carraro Tractors Service & Support

Viale del lavoro, 1 45100 Rovigo Italy T +39 0425 403611 F +39 0425 403674

Carraro Tractors Sales & Engineering

Via Trentino, 4/6 35043 Monselice Italy T +39 0429 1709111 F +39 049 9289271

info@carrarotractors.com

The data contained on this print-out is for information only.

The models described may be subject to alteration by the Manufacturer without notice.

Drawings and photographs may refer to optional equipment or fittings destined for different countries. Please contact our sales team for further information.